

0

JULY

AUG

SEPT

OCT

NOV

DEC

JAN

FEB

MAR

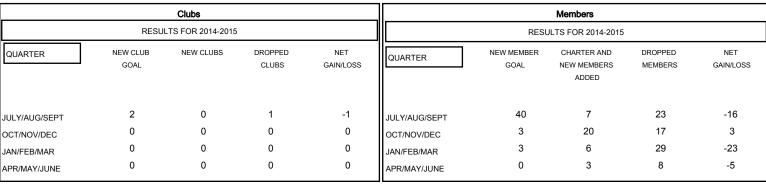
APR


MONTHLY MEMBERSHIP PROGRESS REPORT

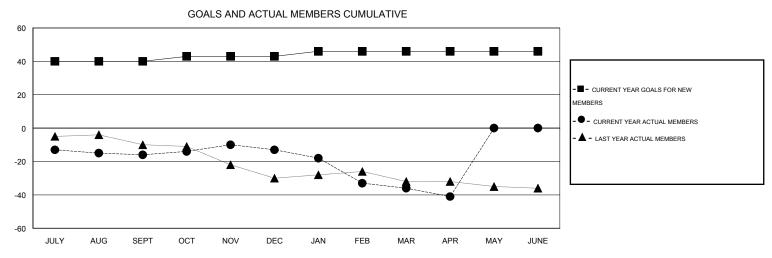
District 11 C2

Results as of: 4/30/2015

GMT: THOMAS MATNEY LOCATION MICHIGAN GMT CA 1







JUNE

MAY

DROPPED CLUBS: 1		19 CLUBS OF 37 ADDED 1 OR MORE NEW MEMBERS	GENDER DISTRIBUTION		
			MALE	646 (75.82%)	
DROPPED MEMBERS			FEMALE	206 (24.18%)	
DECEASED	12	CLICK HERE FOR HEALTH ASSESSMENT DATA			4.40
CLUB CANCELLED	0		FAMILY UNIT MEMBERS		146
OTHER	65		HEAD OF HOUSEHOLD		71
TOTAL	77		NON-HEAD OF HOUSEHOLD		75